


American Quilter's Society

Planner may be downloaded for personal use only. No electronic or printed reproduction permitted without the prior written consent of American Quilters Society. ©American Quilter Society 2018. All rights reserved.

Jone Jean in Pixels





Color the boxes beside the list of creative moods with a designating color.

Each day, mark the day on the pixel chart with the color that best represents your creative mood for that day.







New Things to Learn in 2018

SectorNak	
	#1
	#2
	$H \mathcal{L}$
	#3
	9

Pick 3 for the Year

* Research – Create a visual library for each of the top three things you want to learn. * Learn – Take a class, try a tutorial, read a book. Play with it and figure it out. * Try – Pick a project and go for it!

Something Old, Something New, and Throw in the Crazy Too!

Five Old Projects

Five New Projects



Two Crazy Insane Ideas




Pick five old projects, five new projects, and two crazy ideas you've always wanted to try. Why just five? This leaves plenty of room to add more projects that come up throughout the year.

2018 Deadlines

Projects
0

		141	NUA						FEB	RU	ΔRV	,				м	AR	~н		
	1	2 2	3 NUF	4	5	6				no.	1	2	3					1	2	3
7		2	1	4	1	1	3	5	6	7	8	9	1	4	5	6	7	8	9	1
7 1	8 1	9	0 1	1 1	2 1	3 2	1	1	1	, 1	1	1	0 1	1	1	1	, 1	1	1	0 1
4	5 2	6 2	7	8	9	0	1 1	2 1	3 2	4 2	5 2	6 2	7 2	1 1	2 1	3 2	4 2	5 2	6 2	7 2
1	2	3	4	5	6	7	8	9	0	1 2	2	3	4	8	9 2	0 2	1 2	2	3	4 3
2 8	2 9	3 0	3 1				2	6	7	8				5	6	7	8	2 9	0	5 1
		A	APR	IL					ſ	۸A	ſ					J	UN	E		
1	2	3	4	5	6	7			1	2	3	4	5						1	2
8	9	1 0	1 1	1 2	1 3	1 4	6	7	8	9	1 0	1 1	1 2	3	4	5	6	7	8	9
1	1	1	1	1	2	2	1 3	1 4	1 5	1 6	1 7	1 8	1 9	1 0	1 1	1 2	1 3	1 4	1 5	1 6
5 2	6 2	7 2	8 2	9 2	0 2	1 2	2	2	2	2	2	2	2	1 7	1 8	1 9	2 0	2 1	2 2	2 3
2 2	3 3	4	5	6	7	8	0 2	1 2	2 2	3 3	4 3	5	6	2	2	2	2	2	2	3
9	0						7	8	9	0	1			4	5	6	7	8	9	0
																			_	
		J	IUL	Y					ΑL	JGU	ST				S	EP	EN	1BE	R	
1	2	3	4	5	6	7				1	2	3	4							1
8	9	1 0	1 1	1 2	1 3	1 4	5	6	7	8	9	1 0	1 1	2	3 1	4 1	5 1	6 1	7 1	8 1
1 5	1 6	1 7	1 8	1 9	2 0	2 1	1 2	1 3	1 4	1 5	1 6	1 7	1 8	9	0	1	2	3	4	5
2	2	2	2	2	2	2	1 9	2 0	2 1	2 2	2 3	2 4	2 5	1 6	1 7	1 8	1 9	2 0	2 1	2 2
2 2	3 3	4 3	5	6	7	8	2	2	2	2	3	3	J	2 3	2 4	2 5	2 6	2 7	2 8	2 9
9	0	1					6	7	8	9	0	1		3 0						
														0						
		00	то	BER				١	101	/EN	IBE	R			I	DEC	EM	BEF	२	
		υc									1	2	3							1
	1	2	3	4	5	6														
7	1 8		1	1	1	1	4	5	6	7	8	9	1	2	3	4	5	6	7	8
7 1	8 1	2	1 0 1	1 1 1	1 2 1	1 3 2	1	1	1	1	1	1	0 1	2 9	1	1	1	1	1	1
1 4	8 1 5	2 9 1 6	1 0 1 7	1 1 1 8	1 2 1 9	1 3 2 0							0							
1 4 2 1	8 1 5 2 2	2 9 1 6 2 3	1 0 1 7 2 4	1 1 1	1 2 1	1 3 2	1 1 1 8	1 2 1 9	1 3 2 0	1 4 2 1	1 5 2 2	1 6 2 3	0 1 7	9 1 6	1 0 1 7	1 1 1 8	1 2 1 9	1 3 2 0	1 4 2 1	1 5 2 2
1 4 2	8 1 5 2	2 9 1 6 2	1 0 1 7 2	1 1 1 8 2	1 2 1 9 2	1 3 2 0 2	1 1 1	1 2 1	1 3 2	1 4 2	1 5 2	1 6 2	0 1 7 2	9 1 6 2 3	1 0 1 7 2 4	1 1 1	1 2 1	1 3 2	1 4 2	1 5 2
1 4 2 1 2	8 1 5 2 2 2	2 9 1 6 2 3 3	1 0 1 7 2 4 3	1 1 1 8 2	1 2 1 9 2	1 3 2 0 2	1 1 1 8 2	1 2 1 9 2	1 3 2 0 2	1 4 2 1 2	1 5 2 2 2	1 6 2 3 3	0 1 7 2	9 1 6 2	1 0 1 7 2	1 1 1 8 2	1 2 1 9 2	1 3 2 0 2	1 4 2 1 2	1 5 2 2 2



Write your projects for the year. Color code each one and mark the due date on your calendar.

January

Sunday	Monday	Tuesday	Wednesday
	1	2	3
7	8	9	10
14	15	16	17
20	21	22	23
27	28	29	30

TO CONTRACT A DESCRIPTION OF THE STREET AND

and the second second

Thursday	Friday	Saturday	Notes
4	5	6	
11	12	13	
18	19	20	
24	25	26	
31			



Projects

Project Name:	Due Date:
Materials Needed:	
Notes:	
Project Name: 	Due Date:
	Due Date:
Project Name: Materials Needed: Motes:	Due Date:

2018

Project Name:	Due Date:
Materials Needed:	
Notes:	
Project Name:	Due Date:
Naterials Needed:	
Notes:	



Projects

Name: Due	Date:
lame: Due l)ate:

2018

Project Name:	Due Date:
Materials Needed:	
Notes:	
Project Name:	Due Date:
Naterials Needed:	
Notes:	

1111年1月1日中午



Projects

Project Name:	Due Date:
Materials Needed:	
Notes:	
Project Name:	Due Date:
	Due Date:
Project Name: Materials Needed: Motes:	Due Date:

2018

Project Name:	Due Date:
Materials Needed:	
Notes:	
Project Name:	Due Date:
laterials Needed:	
lotes:	

《二)是为此的产生产

My Creative Journey

2018 Babies



Parents/ Grandparents:		-	
Due Date:			
Nursery Colors :			
Shower Date :			
Gift :			
Parents/ Grandparents:			
Due Date:		C	
Nursery Colors :		and the second	_
Shower Date :	100		7.10
Gift :			
Parents/ Grandparents:		200	
Due Date:	Sec. Sec.	1 1- Pag	_
Nursery Colors :			
Shower Date :			
Gift :			
Parents/ Grandparents:		2	
Due Date:		1	
Nursery Colors :			
Shower Date :			1
Gift :		_	4
Parents/ Grandparents:		1	
Due Date:			
Nursery Colors :			1
Shower Date :			
Gift:			


2018 Babies




Parents/ Grandparents:	
Nursery Colors :	Sheet out
Gjft :	and the second se
Parents/ Grandparents:	
Due Date:	
	and the second sec
Gjft:	No.
Parents/ Grandparents:	
Due Date:	
Nursery Colors :	
Shower Date :	
Gjft :	
Parents/ Grandparents:	
Due Date:	
Nursery Colors :	
Shower Date :	
Gift :	
Parents/ Grandparents:	
Due Date:	and the second second
Nursery Colors :	
Shower Date .	

Gift : .

Write a Note to...







Quilting

Fill this page with all the things you love about quilting.



(Call	THE REPORT OF THE PARTY OF THE	IST. SPORT AND	AND A REPAIR OF A DECKARD	NAME AND A COMPANY OF A DAMAGE
	Sunday	Monday	Tuesday	Wednesday
に、「たちかったる				
ないというないないで、	4	5	6	7
いたが、方町に、地方です。	11	12	13	14
「日本になった」という。	18	19	20	21
がやれいたなり	25	26	27	28

Thursday	Friday	Saturday	Notes
1	2	3	
8	9	10	
15	16	17	
22	23	24	



Projects

Project Name:	Due Date:
Materials Needed:	
Notes:	
	and the second
Project Name:	Due Date:
	Due Date:
Project Name: Project Name: Materials Needed:	Due Date:

2018

Project Name:	Due Date:
Materials Needed:	
Notes:	
Project Name:	Due Date:
Naterials Needed:	
lotes:	



Projects

Project Name.	:	Due Date:
Materials Needed:		
Notes:		
Project Name:		Due Date:
		Due Date:
Project Name: Materials Needed: Notes:		Due Date:

2018

Prøject Name:	Due Date:
Materials Needed:	
Notes:	
Project Name:	Due Date:
laterials Needed:	
lotes:	



Projects


Project Name.	:	Due Date:
Materials Needed:		
Notes:		
Project Name:		Due Date:
		Due Date:
Project Name: Materials Needed: Notes:		Due Date:


2018

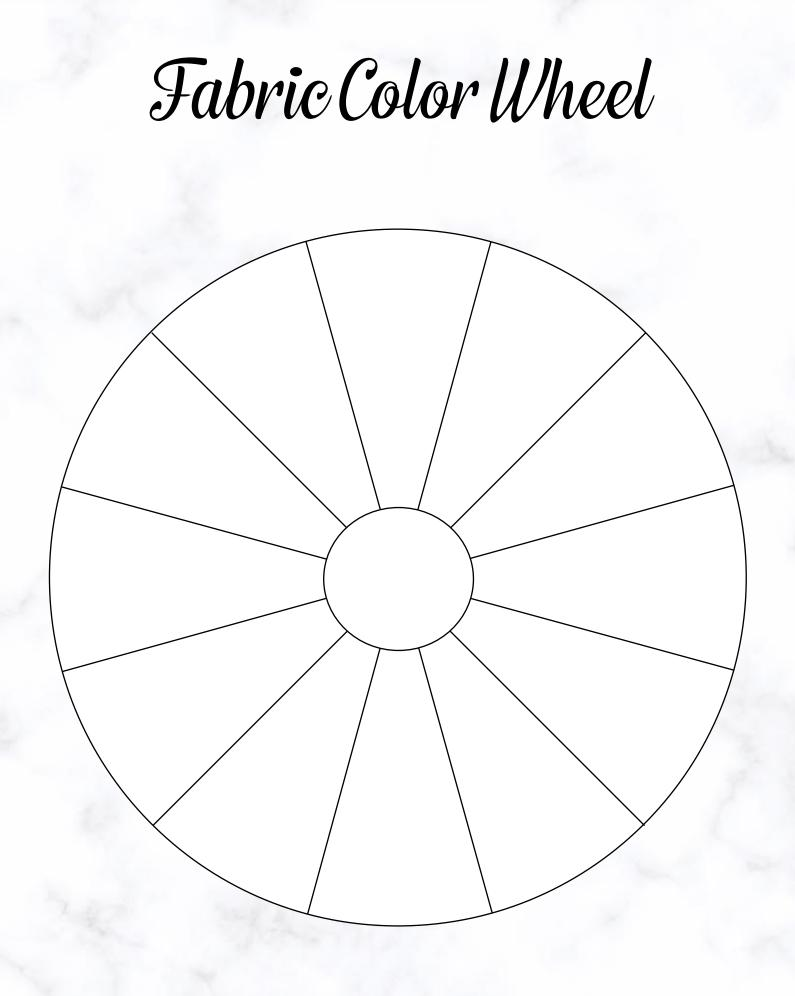
Project Name:	Due Date:
Naterials Needed:	
lotes:	
Project Name:	Due Date:
Project Name:	

13- 14 B. C. P. P. P.

My Creative Journey








My Favorite Color Combinations


Glue swatches in color groups.

31 Days of Designs

Play with quilting motif designs. Draw one a day for 31 days!







March

No.	THE REPORT OF THE REPORT OF THE PARTY OF THE	INTERNOVAL AND	A SAN AND AND A SAN AND AND AND AND AND AND AND AND AND A	
	Sunday	Monday	Tuesday	Wednesday
にないたのであっ				
	4	5	6	7
	11	12	13	14
	18	19	20	21
	25	26	27	28

Thursday	Friday	Saturday	Notes
1	2	3	
8	9	10	
15	16	17	
22	23	24	
29	30	31	



Projects

Project Name:	Due Date:
Materials Needed:	
Notes:	
Project Name:	Due Date:
	Due Date:
Project Name: Project Name: Materials Needed: Notes:	Due Date:

Projects

2018

Project Name:	Due Date:
Materials Needed:	
Notes:	
Project Name:	Due Date:
laterials Needed:	
lotes:	



Projects

Project Name:	Due Date:
Materials Needed:	
Notes:	
Project Name:	Due Date:
	Due Date:
Project Name: Materials Needed: Notes:	Due Date:

Projects

2018

Project Name:	Due Date:
Materials Needed:	
Notes:	
Project Name:	Due Date:
Naterials Needed:	
lotes:	

13- 14 B. C. P. P. P.



Projects

Project Name:	Due Date:
Materials Needed:	
Notes:	
Project Name:	Due Date:
	Due Date:
Project Name: Project Name: Materials Needed: Notes:	Due Date:

Projects

2018

Project Name:	Due Date:
Materials Needed:	
Notes:	
Project Name:	Due Date:
laterials Needed:	
lotes:	

My Creative Journey

30 Day Creativity Booster

Take a picture each day for 30 days.

Select items that stir your imagination. Look for textures, patterns, colors, shapes, and relationships that speak to you. Go outside of the world of fabric and explore areas you wouldn't normally relate to quilting.

Once you snap the picture, create an entry for it in your 30 Day Creativity Booster.

There is space provided for a quick sketch of your photo or to tape a printed copy of the image.

Use the questions at the bottom of the page to help prompt you or write whatever speaks to you.

Make each day a new exploration or follow a theme that piques your interest. Make this journey your own!

Day a			
		••••••••	••••••
		—	
-		- :	
		—	
		_	
	The Article	-	
		•	
		•	
100 million (1	S		
		- :	
	Comp. and	- •	
12		-	
100		•	
		•	
	and the second s		
		•	
			••••
100		- C	
The second			
10		1000	29
		1	

Day					
			•• • • • • • •	• • • • • • • • •	
			- •		
			- •		
	1.1		-		
1.00	-	1.0	- :		
	196	A. 1926	-		
			-		
	1		_		
	20-		- •		
	1000	1993	:		
2			-		
			- •		
			-		
	and the second		- :		
			- •		
			_ •••••	• • • • • • • • •	
10					
The second	1				
	rk.			- 3	

Day a					
			••••••	••••	
100			• •		
-			- •		
-			- :		
			_		
100	No.	1.07	- •		
			•		
10000			•		
	100	1000	- •		
	1. A.	1. 1. 1.	-		
		1	_		
			_ :		
100			•		
			•		
	and the second se		•		
			- • •		
Ser.			_ ••••••	• • • • • • • • •	• • • • • • •
10.41					
100				-	
				- C	
			and have		

	4_				
			• • • • • • •		• • • • • • • •
			•		
1.11					
	1.1				
100		Mi I I			
		-	:		
	-				
_	1	1			
-			—		
		_	•		
			• •		
			:	•••••	• • • • • • •
1000					
10					
The second	100		-	1	-
	5			-	

ay 5				
		••••	• • • • • • • • • • • •	
1.1		•		
		:		
	10.5			
and the second second	100			
	196			
Contract of the	1			
	100			
		:		
1.20				
		:		
		•		
1		•		
		•		
		•		
		••••	• • • • • • • • • • •	• • • • • •
1.141				
100				
1.	1	-		
	6			

Jay					
			••••••	• • • • • • • • • •	• • • • • •
			• •		
			- •		
	14.5		_		
100	-	2	- :		
		1000	- •		
			•		
	-		_ •		
	20		- •		
			-		
			•		
2			:		
			- •		
			- • •		
	-		- • •		
			- •		
			_ :	• • • • • • • • • •	• • • • •
1.9					
100	100 C		1000	and the second	
			1. 19		_
1.7.7.4		7	100		

ay 7				
		••••	••••••	
		:		
19	1962			
	- 862			
	-	•		
1000	200			
	haven a			
-		:		
		:		
100		•		
		•		
	the second se	•		
		••••• •	•••••	
145				
			1. 1. 1. A.	
1000				-
		1200		
		and the second		

	8			
			- •	
-	-		-	
11	1942	1.50	-	
1999	- 180	100	- •	
	2			
- C	1.	1000	_	
-		5	- :	
17			-	
			-	
1	and and		- :	
			- •	
			• • • • • • •	
20				
10				
	frik (

Day 9					
			••••••	• • • • • • • • •	
			- •		
			- •		
	-		-		
and a second sec	100		- :		
	100	1999	-		
	-		- :		
	-		- :		
	20-		- •		
	- 9.	-	•		
1.50		1			
			:		
100			- •		
			•		
	the second se		- •		
			- •		
Sec.			_ •••••	• • • • • • • •	• • • • • • • •
1.141	-			-	
1992		_	-	-	_
				1000	-
			- O.		
1.	8	A A A	1000	1. C.X.	

How does this image make you feel? \diamond What story does this image tell? \diamond Why did you choose this image today? \diamond How does this image make you think about design from a different perspective? \diamond What about this image speaks to you? \diamond What does this image teach you? \diamond In what ways can you interpret this image in a quilt?

Day 10_				• • • •
-		- •		
		-		
		- :		
		-		
15 C.	The Address	- •		
		•		
12 million (1997)	20-	•		
1.	3 and	- •		
	and the second	-		
	10	- :		
		- •		
		-		
		•		
		•		
		- •		
Street, Street		- •••••••	•••••	• • • •
1.1.4.4			1	
			1.2	-
		100		-
	-	-		

Day 1					
			• • • • • • • •	• • • • • • • • •	• • • • • • •
1.1			•		
1.000			•		
	and the second s	-110			
10	100	1 400			
100	- 805	1			
	100	-	•		
and the second					
		1.00	•		
	-				
100					
		_			
			•		
	-		•		
			•		
			•		
100					
100			100		
				-	-
			10.17		
100					
	1	And and			

Day 12		••••••••		• • • • • •
		• •		
- 18 C				
	-197	2		
No.	1 AND			
	YUT	•		
1 m				
1999 B.				
	and a			
A Designed and the second	C. Production			
19		:		
		• •		
		•		
2.0				
		100		
		No. ma	30	
			28-	

•••••

Day 13			P CREWENDER	
1 A A A	•	• • • • • • • •		• • • • • • •
	•			
	•			
No.				
1000 C				
19				
	•			
	•			
			• • • • • • • • •	
2.45		_		
		100	1	
		6.0		

	4		•••••		
10					
-	14.5				
10	100	1.19			
		-			
der e	5-				
	2.	-			
1		-	•		
			•		
	- And		• • •		
			•		
			:	• • • • • • • •	• • • • • • • •
			•••••	•••••	• • • • • • • •
			•••••	•••••	• • • • • • • •
			•••••	••••••	

How does this image make you feel? \diamond What story does this image tell? \diamond Why did you choose this image today? \diamond How does this image make you think about design from a different perspective? \diamond What about this image speaks to you? \diamond What does this image teach you? \diamond In what ways can you interpret this image in a quilt?

Day 15			
1000	••••	• • • • • • • • • • • • •	• • • • • • • •
1.			
Sec. Sec.			
	•		
	•		
	•		
	• ••••	••••••	• • • • • • • •
	.		••••••
	:		
	i	· • • • • • • • • • • • • • • •	
	i		

Day 16				
		•••••• • •		•••••
1.1		•		
		:		
100	AL. A			
	*			
	200	•		
-				
	1			
100		•		
		••••••••••••••••••••••••••••••••••••••		
		•		
		.	• • • • • • • • • • • • •	• • • • • •
1.15				
100				
				-
		and the second		
		and the	1	

How does this image make you feel? \diamond What story does this image tell? \diamond Why did you choose this image today? \diamond How does this image make you think about design from a different perspective? \diamond What about this image speaks to you? \diamond What does this image teach you? \diamond In what ways can you interpret this image in a quilt?

Day 1					
			•••••		• • • • • • • •
1.1			- •		
1.1			- •		
			-		
	-		-		
	196	1.00	- :		
			-		
	1				
Contract of	2.		•		
	100	Contract of	- :		
	Real and	1.00	-		
		10	-		
			_ •		
1000					
			•		
	and the second s		•		
	-		- • •		
			_ •••••	• • • • • • • • •	• • • • • • • •
10.00					
and the			100		

Day 18		••••		
10		• • • •		
1	100			
	1994			
	Y			
-	3			
100	Control of			
19				
		•		
	4	••••••••••••••••••••••••••••••••••••••		
		•		
10				
1 1 1		-	1	
	C. 3	-	100	
1	1.000	-		1.1

Day 19	un va Henrika anna anna anna anna anna anna anna a
v	••••••••••••••••••••••••
	:
The second	
and the second	
the second se	— :
	•
	:
0.142	
and a second sec	
	the second of the second

Day 2					
6			•	•••••	• • • • • • • •
			•		
	14.5				
100	100	1 4 1 1 T	•		
		6			
and the second	1		•		
	300	-	•		
	the second	and the	•		
1994			•		
			•		
			•		
			•		
Ser .			•••••	• • • • • • • •	• • • • • • • •
100	- Contra - C			1	
1	19		N	- 33	1
	1	_	10.17		
	8		S		

Day 2			IN NAMES AND A DESCRIPTION OF THE REAL PROPERTY OF THE REAL PROPERT	TANKER OF PERFORMAN	
			•••••		• • • • • • • •
			- •		
-	_		- •		
			- :		
			-		
	No.	1.4.0.22	- •		
and the second					
	100	in the second	- :		
	1.000		- :		
			-		
1200			- •		
100					
			•		
	the second s		- •		
			- •		
			_ ••••••	•••••	
1.15					
1000					210.015
	24		1.0		
		1			

Day 2					
			••••••	• • • • • • • •	• • • • • • •
1.1			•		
1000			÷		
	145				
100	100	1.500			
	- 10		•		
	1.10	-	•		
Bac		-	•		
	1		•		
	Automation in the	-	•		
			•		
	_		•		
1			• •		
1.000			•		
			• •		
			•		
10.00					
1 N 1			1000		
	V		- A. 7		
	11 - M	S.K.	200		

Day 23			actival of Professional	
		•••••		• • • • • • • •
		-		
		-		
-				
100	1.02	-		
1997 - 1996 - 1996 - 1996 - 1996 - 1996 - 1996 - 1996 - 1996 - 1996 - 1996 - 1996 - 1996 - 1996 - 1996 - 1996 -	19776	-		
	-	-		
		-		
		-		
A CONTRACTOR OF CONTRACTOR OFO	-	-		
	1	-		
100	_	-		
		-		
		- •		
		- •		
2.40			100	
and the second second				
N. 4-78-		1000		-
1.	Contraction of the second	100	1. A.	10

64	24		•••••		• • • • •
1			- •		
	1454	-			
1974 - C	Chie -	4022	- •		
	E.		•		
	- mark		•		
	the start	1	- •		
-			-		
-	-		• • •		
			• • •		
2.45	-			1	_
1	19		1	- 35	
			-		

Day 25_		a da an	a managan na n		
100		••••	• • • • • • • • •	• • • • • • • • • •	• •
1.					
100	100				
187 - 1 - 1 - 1 - 1 - 1 - 1 - 1 - 1 - 1 -	100				
	1000				
and the	5.0	:			
	1				
1000					
014		•			
		•			
		•			
		•••		• • • • • • • • •	••
0.0		_	-	_	_
and the second	_			-	
			and a	9	

Questions to get you thinking...

How does this image make you feel? What story does this image tell? How does this image make you think about design from a different perspective? What about this image speaks to you? What does this image teach you? In what ways can you interpret this image in a quilt?

Day 2					
1			•		
	100	-196			
1	Ni.	A. S. S.			
	1100	6			
1000	-		•		
	-	-	•		
-	the second	100			
1994			•		
			•		
			•		
			• • • • • • • • •	• • • • • • • •	
1.141	-				-
100	10		1200	18	_
100.00	1		-		
	e - 6	-	1.1		

How does this image make you feel? What story does this image tell? Why did you choose this image today? How does this image make you think about design from a different perspective? What about this image speaks to you? What does this image teach you? In what ways can you interpret this image in a quilt?

Jay 27				
Call I	• • • • •	• • • • • • • •		• • • • •
	•			
	:			
No.				
	:			
and the second s	•••	•••••	•••••	• • • • • •
			1	
R. 9-19-			S.A.L	
and the second s	1.0		1	

Questions to get you thinking...

How does this image make you feel? What story does this image tell? How does this image make you think about design from a different perspective? What about this image speaks to you? What does this image teach you? In what ways can you interpret this image in a quilt?

lay 2			••••••		••••
10			- •		
			• •		
-	100		-		
	- 10	1900	-		
	-				
	and the second		-		
-	the second	and the second s	- :		
9		7	-		
			- •		
	-	_	- :		
			- :		
1.00			_ :		
The second			100		
1				nord of	
		-			

How does this image make you feel? \diamond What story does this image tell? \diamond Why did you choose this image today? \diamond How does this image make you think about design from a different perspective? \diamond What about this image speaks to you? \diamond What does this image teach you? \diamond In what ways can you interpret this image in a quilt?

	9		an manana katana katana na manana katana kata ang katana katana katana katana katana katana katana katana katan	SAN AND AND TO THE REAL	
0			•••••		
	_				
1			- :		
10 C C C C C C C C C C C C C C C C C C C	1111	Nº T	- •		
	1.1.1	1	—		
and the second	1		- :		
	100		:		
1 A A	1	100			
1.22		5			
			•		
			•		
	-				
			•		
			• • • • • • • • • • • • • • • • •		
1.15					
1 A 4	- 19-			and d	
	The last		1.00		

Questions to get you thinking...

How does this image make you feel? What story does this image tell? How does this image make you think about design from a different perspective? What about this image speaks to you? What does this image teach you? In what ways can you interpret this image in a quilt?

Day 3						
			••••	• • • • • • •	• • • • • • •	• • • • •
1.1						
			- :			
-	1.0					
1.00	-					
	100	100				
	-	-				
	-					
	20					
1 × 1	- 2	1000				
1.50		1				
			:			
			•			
			•			
			•			
			•			
Size-			:	• • • • • • •	• • • • • •	
11.151					-	-
100	-		-		1	
				1000	100	-
1.1			100			
1.	8	1 ale		1 - A -	1.1	

How does this image make you feel? \diamond What story does this image tell? \diamond Why did you choose this image today? \diamond How does this image make you think about design from a different perspective? \diamond What about this image speaks to you? \diamond What does this image teach you? \diamond In what ways can you interpret this image in a quilt?

Studio Cleaning Checklist

Quilting Area:
Fabric/ Scrap Storage:
Furniture:

April

	Sunday	Monday	Tuesday	Wednesday
いたんのかりため	1	2	3	4
いいい いい いいのの いちの いちの	8	9	10	11
いたいで、「「「「「「「」」」	15	16	17	18
中国のための後のため	22	23	24	25
小学を御殿内を必	29	30		

Thursday	Friday	Saturday	Notes
5	6	7	
12	13	14	
19	20	21	
26	27	28	

April

Projects

Project	Name:	Due Date:
Materials Needed:		
Notes:		
Project 1 Naterials Needed:	name:	Due Date:

2018

Project Name:	Due Date:
Materials Needed:	
Notes:	
Project Name:	Due Date:
Naterials Needed:	
lotes:	

語のないと考

的人名英格兰英语法

的人。人名布尔尔克代尔加人来

April

Projects

Project Name:	Due Date:
Materials Needed:	
Notes:	
Project Name:	Due Date:
Project Name: Materials Needed:	Due Date:
	Due Date:

2018

Project Name:	Due Date:
Materials Needed:	
Notes:	
Project Name:	Due Date:
laterials Needed:	
lotes:	

1111年1月1日中午

April

Projects

Project Name:	Due Date:
Materials Needed:	
Notes:	
Project Name:	Due Date:
Materials Needed:	
Notes:	

and the second second second second

2018

Prøject Name:	Due Date:
Materials Needed:	
Notes:	
Project Name:	Due Date:
laterials Needed:	
lotes:	

18.4.1

Sewing Day Packing List

100000000000	
	10000000000
\mathcal{N} $ $ \mathcal{N}	
/) [/ (
$\gamma = - $ ()	
)(\	
	$() \equiv $
// //	
() $()$	
/))/	
()	
$\gamma \equiv - \gamma$	
) /(
	$\Lambda \equiv - $
	$()) \rangle$
	$\land \Box$
')	
))]	
')	
/ //	
) L — //	() - /
/) [] / /	/) [] /
/) []]]	
) //	() /
h	Imm

Sewing Day Packing List

$\sim\sim\sim\sim\sim\sim\sim$	
//	
)(())(
() [])/	
)(\)	
(
() 吕) ($() \equiv)$
$\langle \rangle \rangle \langle \rangle \rangle \langle \rangle \rangle \langle \rangle \langle \rangle \rangle \langle \rangle \rangle \langle \rangle \rangle \langle \rangle \rangle \langle \rangle \rangle \langle \rangle \rangle \langle \rangle \rangle \langle \rangle \rangle \langle \rangle \rangle \langle \rangle \rangle \langle \rangle \rangle \langle \rangle \rangle \langle \rangle \rangle \langle \rangle \rangle \langle \rangle \rangle \langle \rangle \rangle \langle \rangle \rangle $	
()	$\langle \langle \rangle \rangle$
八 凵)/	八旦)
$\gamma()$ (γ	$\gamma()$
ハニー)/	八三 ———)
)([] ()	
)([] ()	
)(🖵 ———— ()	
() //	())
() //	
∖/└┘────(\	
() //	
() /(
	$\sqrt{=}$
() [] /(
	$\Lambda \mid \mid$)
///////////////////////////////////////	
	() =
)(()	
/)[_] //	
()	
/) [] //	/) [] /
/) [] //	
/) = //	$() \equiv)$
)\[]	
() //	() /
Immend	Ihmm
h	

Playlists for Making Quilts

Pressing Playlist
ng Hits

Playlists for Making Quilts

Quilti	ing Jam
Design	ing Ditties

May

Sunday	Monday	Tuesday	Wednesday
		1	2
6	7	8	9
13	14	15	16
20	21	22	23
27	28	29	30

EN SALTING MARKATER BUILDER BUILDER AN DER SALTER AN REAS BUILDER AN AND

Thursday	Friday	Saturday	Notes
3	4	5	
10	11	12	
17	18	19	
24	25	26	
31			



Projects

Project Name:	Due Date:
Materials Needed:	
Notes:	
Project Name:	Due Date:
	Due Date:
Project Name: Materials Needed:	Due Date:

大学的人,是在"在这个学校"的"新闻"的"新闻"的"新闻"。 第二章

14.5.193~7.8.4.1677.8.4.9m234

2018

Project Name:	Due Date:
Materials Needed:	
Notes:	
Project Name:	Due Date:
laterials Needed:	
lotes:	

12、12、12、24、12、27、201



Projects

Project Name:	Due Date:
Materials Needed:	
Notes:	
Project Name:	Due Date:
	Due Date:
Project Name: Materials Needed:	Due Date:

《法理》、《影響》的"法律》》(法律

2018

Project Name:	Due Date:
Materials Needed:	
Notes:	
Project Name:	Due Date:
Naterials Needed:	
lotes:	

1.8



Projects

Project Name:	Due Date:
Materials Needed:	
Notes:	
	and the second
Project Name:	Due Date:
	Due Date:
Project Name: Materials Needed: Motes:	Due Date:

and the second second

1. 230

四十五世纪 一日 化化物 化力 表达 如何没有

2018

Project Name:	Due Date:
Materials Needed:	
Notes:	
Project Name:	Due Date:
Naterials Needed:	
lotes:	


12.86

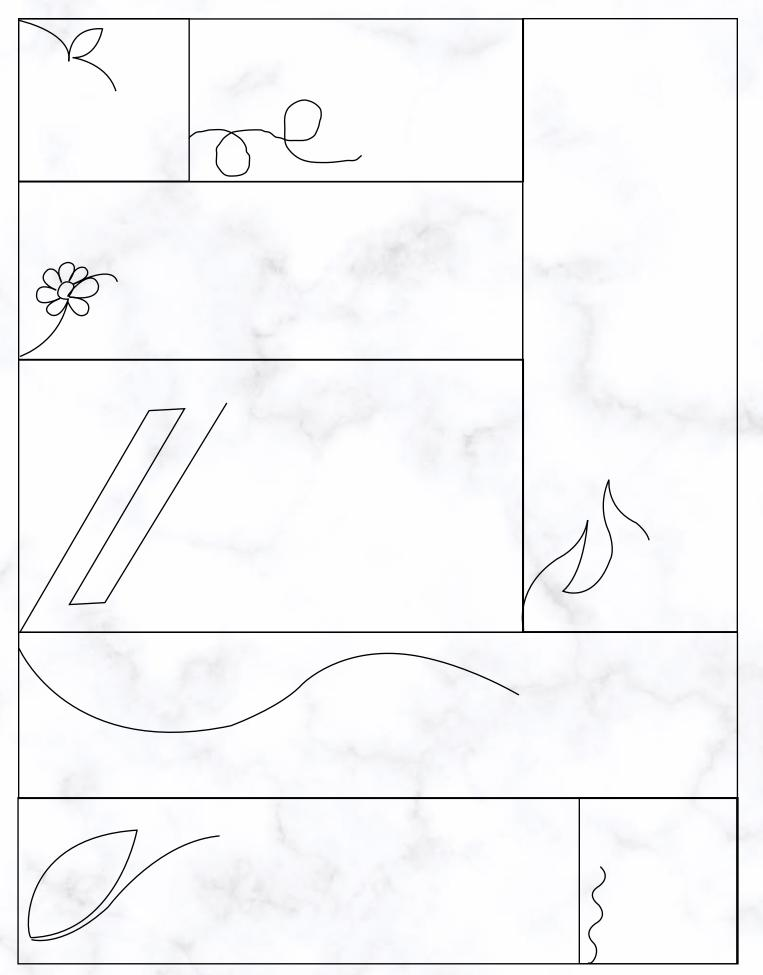
12、12、12、24、12、27、201

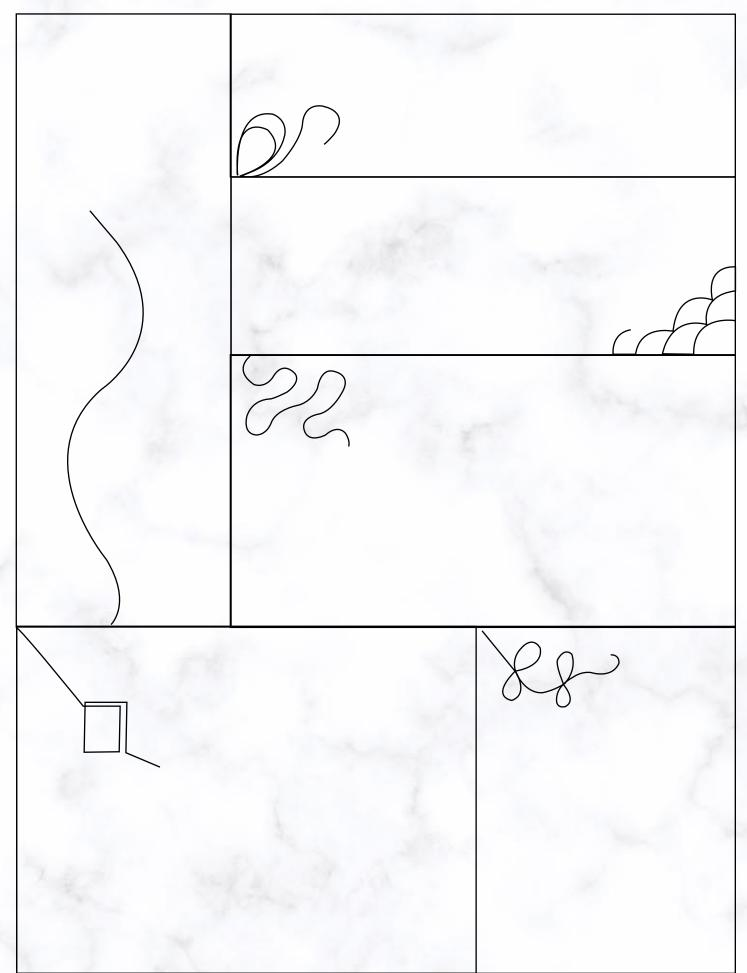
My Creative Journey

30 Doodle Starters

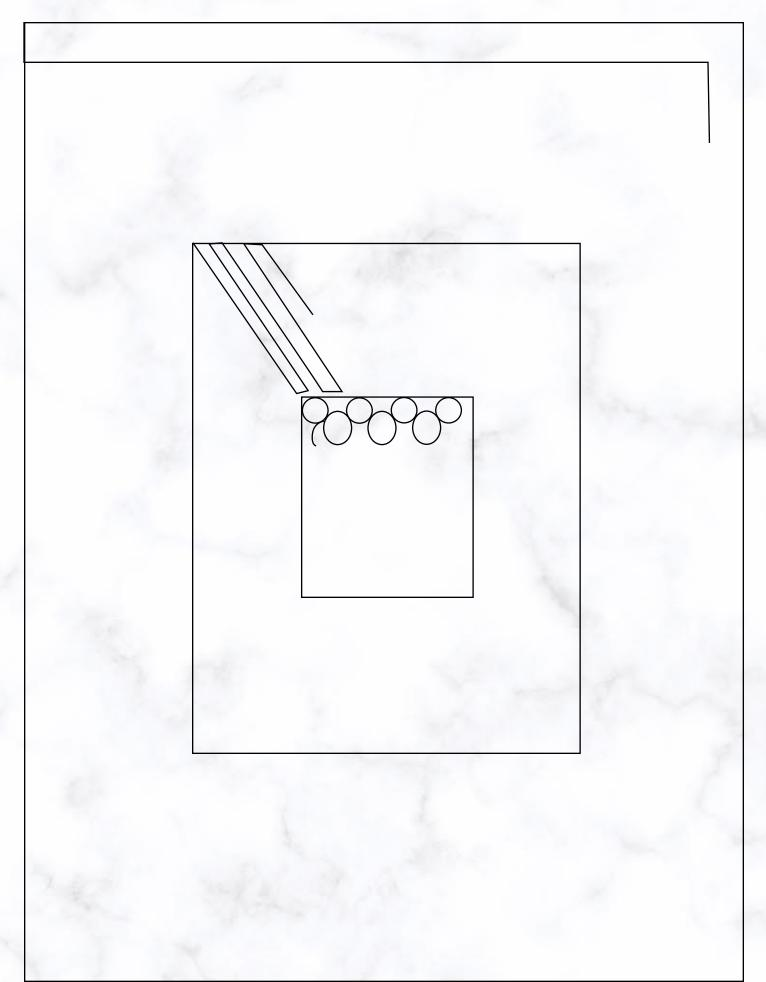
Keep the lines going.

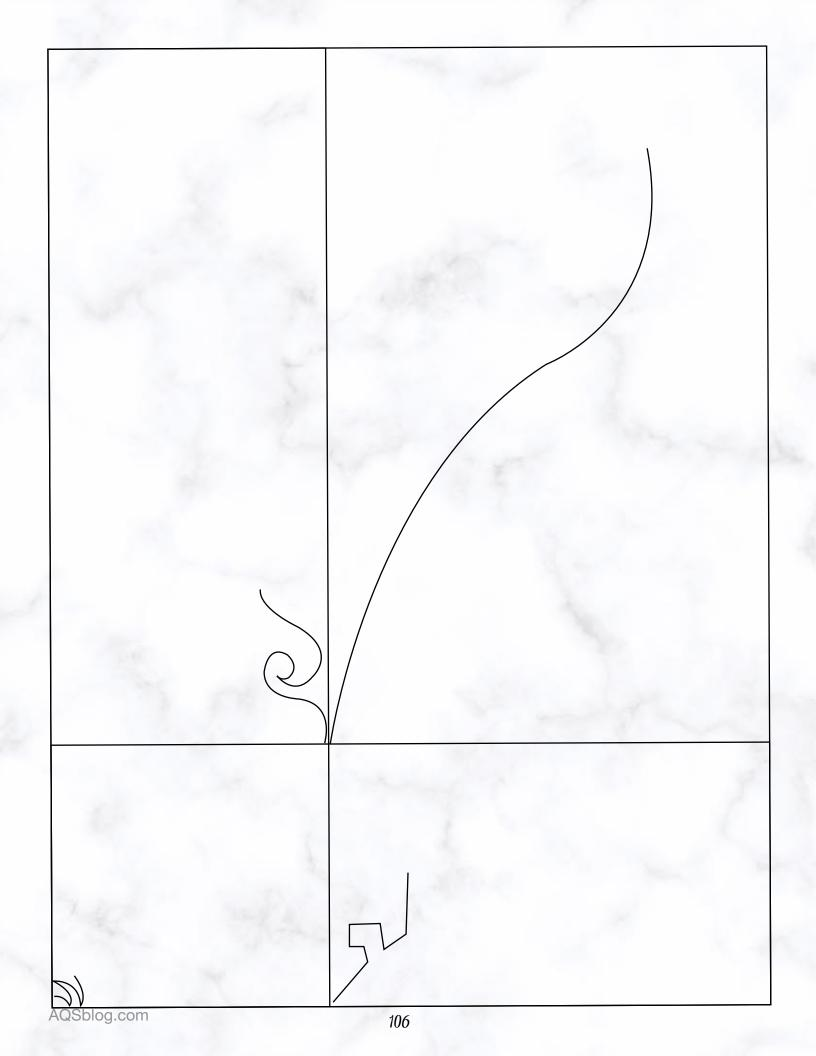













Break Tracker


Keep your creative energy up with breaks. Color in the break trackers below to record your breaks throughout the day.

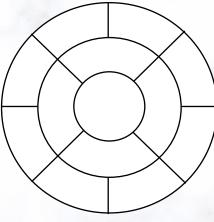
Each circle represents a day.

The outer circle is broken up in to 8 parts. These are for quick little breaks from 30 seconds to 5 minutes. The middle circle is broken up into 4 parts. These are for longer breaks.

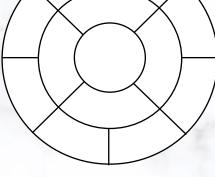
The center circle represents a creative time out. Whether you sit outside and watch the clouds float by or curl up for a nap, take this time to recharge your batteries and let your mind wander.

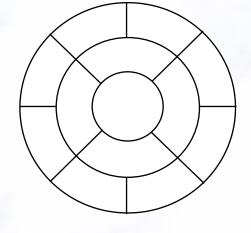


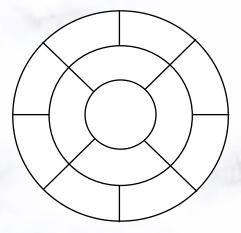


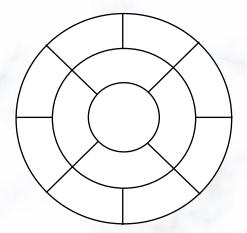


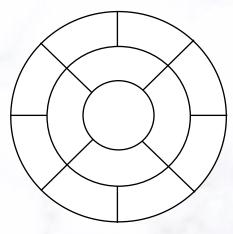


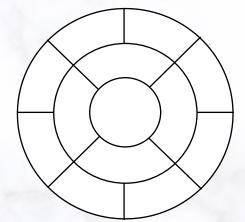












June

Sunday	Monday	Tuesday	Wednesday
3	4	5	6
10	11	12	13
17	18	19	20
24	25	26	27

Thursday	Friday	Saturday	Notes
	1	2	
7	8	9	
14	15	16	
21	22	2 3	
28	29	30	



Projects

Project Name:	Due Date:
Materials Needed:	
Notes:	
Project Name:	Due Date:
	Due Date:
Project Name: Naterials Needed: 	Due Date:

11.15.191、11.184。197.194、197.24

2018

Project Name:	Due Date:
Materials Needed:	
Notes:	
Project Name:	Due Date:
Naterials Needed:	
lotes:	



Projects

Project Name:	Due Date:
Materials Needed:	
Notes:	
Project Name:	Due Date:
	Due Date:
Project Name: Naterials Needed: 	Due Date:

11.15.191、11.184。197.194、197.24

Prøject Name:	Due Date:
Materials Needed:	
Notes:	
Project Name:	Due Date:
laterials Needed:	
lotes:	



Projects

Project Name:	Due Date:
Materials Needed:	
Notes:	
Project Name:	Due Date:
	Due Date:
Project Name: Naterials Needed: 	Due Date:

《19》 《1888年代》 在中国大学

2018

Project Name:	Due Date:
Materials Needed:	
Notes:	
Project Name:	Due Date:
Naterials Needed:	
lotes:	

Sand Barris Martin Bar

My Creative Journey

30 Days of Creative Quiltmaking

Day One: Make a block using only one color.

Day Two: Chop up scrap fabric into various shapes – no planning. Use the shapes to create a block. Day Three: Take a left over block or make a new one, then cut it into quarters, turn them around and sew the block back together.

Day Four: Fussy cut a little square from a favorite fabric. Add narrow borders from other scrap fabrics until you have a table topper.

Day Five: Trace over an image using only straight lines. Use foundation paper piecing or English paper piecing to assembly into a block.

Day Six: Get out a pattern you love and have been saving. Make just one block.

Day Seven: Cut scraps into strips. Sew the strips together making strip sets. Chop up the strip sets, then sew them back together in designs to make a pillow.

Day Eight: Using a pile of scraps, make a quilt sandwich of batting and backing, and use the scraps to quilt as you go by sewing and flipping the scraps along the top.

Day Nine: Make a block that matches your mood.

Day Ten: Using fabric from your stash, make a rainbow pillow case.

Day Eleven: Make a quilt sandwich. Using bias tape, applique a design on the top, quilting as you go.

Day Twelve: See how many different basic quilt units you can make.

Day Thirteen: Practice thread painting on a panel.

Day Fourteen: Pick two complementary colors and make a block.

Day Fifteen: Chop up bits of fabric into confetti sizes. Make a design, lay tulle over it, and quilt. Day Sixteen: Make a Dresden plate color wheel.

Day Seventeen: Cut selvages off of fat quarters and make potholders out of them.

Day Eighteen: Add pin tucks to various scraps. Cut them into squares and make a baby quilt.

Day Nineteen: Make irregular strips sets. Cut them into triangles and sew them back together to make a wallhanging.

Day Twenty: Draw a quilt block on a piece of fabric. Fold shapes from scraps to fill the spaces. Sew the folded shapes to the background fabric.

Day Twenty-one: Using an abandoned block, couch trim along the seams.

Day Twenty-two: Write a favorite quote on fabric, couch the lettering, and frame.

Day Twenty-three: Get out an old project you no longer love and add applique to give it a fresh look. Day Twenty-four: Make a monogram with 2 squares.

Day Twenty-five: Make a tiny 6 quilt for someone you love.

Day Twenty-six: Get out thread you've never used, make a quilt sandwich, and sew lines using the fun threads.

Day Twenty-seven: Go to your closet and pull items you no longer want. Turn them into a pillow or wall hanging.

Day Twenty-eight: Make a nine patch using socks.

Day Twenty-nine: Sew scraps to a postcard. Mail it to a friend.

Day Thirty: Think of motto for your creative space, recreate it with random cut out fabric letters. Be creative!

Today I					
Jedaul					
TodayI No	 				
		-	-	-	
TodayI	 				
<u>ල</u>	 				
	 				_
	 				_
Today I					
IAC NALIMITARY ALIGNAL AND AL				1	
Today I					

Today I ©-		 		
Today I				
C.L.				
Today I				
CO -				
TodayI				
			1	
Today I				

Today I				
		-		
Today I				
		-		_
Today I				
Today I	 		 	
			 1	
Today I				

AQSblog.com

Today I		 	
Today I	 	 	
	 	 	 -
Today I		 	
Today I			
Today I			
Soday 9			
			الـــــــــــــــــــــــــــــــــــــ

Today I					
			 	1.00	
Today I					
			 		_
		1.37			
	1			-	
Today I			 		_
A CONTRACTOR OF THE OWNER OWNE			 		_
	_		 		_
			 		_
Today I					
TodayI					

AQSblog.com

Today I				
TodayI				
	1			
Today I				
Soday 9	 		 	
		!		
Today I				
				1
Today I				
60				
NO .				

July

Sunday	Monday	Tuesday	Wednesday
1	2	3	4
8	9	10	11
15	16	17	18
22	23	24	25
29	30	31	

Thursday	Friday	Saturday	Notes
5	6	7	
12	13	14	
19	20	21	
26	27	28	

July

Projects

Project Name:	Due Date:
Materials Needed:	
Notes:	
Project Name:	Due Date:
Materials Needed:	
Materials Needed:	

AND BALL

2018

Project Name:	Due Date:
Materials Needed:	
Notes:	
Project Name:	Due Date:
Materials Needed:	
Notes:	

1 2 2

July

Projects

Project Name:	Due Date:
Materials Needed:	
Notes:	
Project Name:	Due Date:
Project Name: Materials Needed:	

了这些"一些"。他们一个自己的问题,你们也是你们的

L. CARL

2018

Project Name:	Due Date:
Materials Needed:	
Notes:	
Project Name:	Due Date:
Materials Needed:	
Notes:	

1 2 2

July

Projects

Project Name:	Due Date:
Materials Needed:	
Notes:	
Project Name:	Due Date:
Project Name: Materials Needed:	

人口的一般。他们们们们就是我们们们的意思。

2018

Project Name:	Due Date:
Materials Needed:	
Notes:	
Project Name:	Due Date:
Materials Needed:	
Notes:	

1 12 2

My Creative Journey

Label each box for an area of your home you want to focus on. List projects you would like to make for each room.

Home Sweet Home

Here are some ideas to inspire you:

Throw/lap quilt Pillow Tablerunner Wallhanging Placemats Napkins Shower curtain Pot holder Tablecloth Basket liner Banners/flags Rug Seat cover Chair skirt Cushions

AQSblog.com





Use the spaces above to brainstorm ideas for each room of your house.

What is the purpose of this room? Why do you spend most of your time in this room? What colors come to mind when you think about this room? What story does this room tell about you? What story do you want it to tell?

Add images, colors, and words to the space to inspire you!

Label a basket for each room in your house. Select fabrics from your stash that best suit each room and place them in the appropriate basket. Toss in any embellishments you have that suit the room. Add any patterns you already have on hand for fun projects. Use this as a visual guide for creating the room and planning projects. AQSblog.com







August

Sunday	Monday	Tuesday	Wednesday
			1
5	6	7	8
12	13	14	15
19	20	21	22
26		28	29

Thursday	Friday	Saturday	Notes
2	3	4	
9	10	11	
16	17	18	
23	24	25	
30	31		



Projects

Project Name:	Due Date:
Materials Needed:	
Notes:	
Project Name:	Due Date:
Materials Needed:	
Notes:	

Project Name:	Due Date:
Materials Needed:	
Notes:	
Project Name:	Due Date:
Materials Needed:	
Notes:	



Projects

Project Name:	Due Date:
Materials Needed:	
Notes:	
Project Name:	Due Date:
Project Name: 	

2018

Project Name:	Due Date:
Materials Needed:	
Notes:	
Project Name:	Due Date:
Materials Needed:	
Notes:	

August

Projects

Project Name:	Due Date:
Materials Needed:	
Notes:	
Project Name:	Due Date:
Materials Needed: 	
Notes:	

2018

Project Name:	Due Date:
Materials Needed:	
Notes:	
Project Name:	Due Date:
Materials Needed: 	
Notes:	

My Creative Journey